

Peter Franchot Comptroller

Sandra L. Zinck, CPA Director General Accounting Division

September 9, 2020

The Honorable Peter Franchot Comptroller of Maryland Comptroller's Office 80 Calvert Street Annapolis, Maryland 21401

Dear Comptroller Franchot:

Enclosed you will find the statement of General Fund Balance for the year ended June 30, 2020. In addition, you will find a schedule of General Fund revenues and an analysis of the variances between the 2020 estimated and actual revenues prepared by the Bureau of Revenue Estimates.

The State closed the fiscal year ended June 30, 2020 with a fund balance of \$703.5 million in the General Fund. Of this amount \$117.7 million was assigned by the 2020 General Assembly for fiscal year 2021 operations leaving an unassigned fund balance of \$585.8 million.

Please advise me if you have any questions or would like additional information.

Sincerely,

Sanda 2 Zince

Sandra L. Zinck Director

SZ:mms

Enclosure

cc: The Honorable David Brinkley The Honorable Nancy Kopp Ms. Victoria Gruber Mr. Len Foxwell Ms. Sharonne Bonardi Mr. David Farkas

# General Fund Balance June 30, 2020

General Fund Balance, June 30, 2019		\$ 974,188,580
2020 Estimated Revenues (Bd. of Revenue Estimates -March, 2020) Adjustments to revenue (see detail) Reimbursement from reserves for Tax Credits Other adjustments to revenue:		18,721,180,859 15,151,265 27,607,094
Transfer from Revenue Stabilization Account		158,000,000
Deduct: 2020 General Fund Appropriations: Appropriated by the 2019 General Assembly Deficiency Appropriations Legislative Reductions (see detail) Specific Reversions (see detail) Estimated Agency Reversions	19,418,808,286 239,359,112 (6,394,640) (66,492,745) (35,000,000)	
Net appropriations		 (19,550,280,013)
Estimated 2020 General Fund Balance		345,847,785
Add: Excess of actual revenues over (under) estimates Excess of actual transfers over (under) estimates	(102,226,648) (2,912,986)	(105,139,634)
Add: Board of Public Works Reductions May 2020 Excess of Actual Reversions Over Estimates	120,661,000 342,103,971	462,764,971
Total General Fund Balance		703,473,122
Deduct: General Fund Balance Reserved for 2021 Operations Minus 2021 Estimated Surplus	345,847,785 (228,163,145)	117,684,640
2020 Unassigned General Fund Balance		\$ 585,788,482

# EXHIBIT A GENERAL FUND BUDGET SUMMARY Detail - Fiscal Year 2020

Maryland Health Exchange\$ 3,000,000MDP Disproportionate Hospital Share9,109,143MDPH Audited Claims3,000,000Ch. 605 of 2020 - Public Safety - 9-1-1 Fees42,122Specific Reversions\$ 15,151,265FV 2020 Restricted FundingGOCPYVS - Baltimore City Crime Prevention Initiative\$ (3,678,339)Comptroller - Cash Campaign of Maryland(200,000)Comptroller - Private Letter Ruling Process(255,946)MDH - Tuberculosis Grants(100,000)MDH - Bed Registry(100,000)MDH - Non-Opioid Pain Management(750,000)MDH - Hepatitis C Funding(1,300,000)MDH - Non-Opioid Pain Management(950,000)DH - NCO Report(1,000,000)MDH - Nerocreptop Board(750,000)DDF S - Two Gen, Grant(950,000)Labor - FARN Opportunity Zones(2,500,000)DPSCS - Correctional Officer Salary Enhancement(7,000,000)DHC - SEED Community Development Anchor Institution Fund(2,500,000)DHC - Sear MDAF(200,000)MEEC - Promise Plus(2119,250)MHEC - Promise Plus(200,000)MHEC - Staffing Goal Neighborhood Initiative(13,980,000)DHC - SEED Community Development Anchor Institution Fund(2,500,000)DBC - Labritopagy Transfer(250,000)DDC - Coppor	Adjustments to Revenues - Other	
MDH Audited Claims3,000,000 42,122Specific Reversions\$ 15,151,265FV 2020 Restricted Funding(200,000) (200,000) Comptroller - Cash Campaign of Maryland (200,000) Comptroller - Private Letter Ruling Process(255,946) (100,000) MDH - Tuberculosis Grants (100,000) MDH - Non-Opicid Pain Management (1,800,000) MDH - Hepatitis C Funding (1,300,000) MDH - Hepatitis C Funding (1,300,000) MDH - Hepatitis C Funding (1,300,000) MDH - Hepatitis C Funding (1,300,000) MDH - Hepatitis C Funding (1,000,000) MDH - Hepatitis C Funding (1,000,000) MDH - Hepatitis C Funding (1,000,000) MDH - Prescription Drug Board (750,000) DPSCS - Correctional Officer Salary Enhancement (7,000,000) DPSCS - Correctional Officer Salary Enhancement (7,000,000) DHCC - SteED Community Zones (2,500,000) DHCC - SteED Community Development Anchor Institution Fund (2,500,000) DHCD - SteED Community Zones (13,800,000) MDE - Hazardous Waste (200,000) MEDE - Hazardous Waste (200,000) MEDE - TIF Funding MSDE - TIF Funding MSDE - TIF Funding MSDE - Community College Optional Retirement (328,000) MHEC - Community College Optional Retirement (328,000) MHEC - Community College Promise Scholarship MSDE - TIF Stoling Courage Program Subsidy (216,253) MDH - BHA Administrative Services Organization (ASO) contract savings (225,0000) MHEC - Maryland Community College Promise Scholarship (226,0000) MHEC - Maryland Community College Promise Scholarship (226,0000) MHEC - Maryland Community College Promise Scholarship (236,0000	•	\$ 3,000,000
Ch. 605 of 2020 - Public Safety - 9-1-1 Fees       42,122         Specific Reversions       IS151,265         Specific Reversions       (200000)         Comptroller - Cash Campaign of Maryland       (200000)         Comptroller - Private Letter Ruling Process       (255,946)         MDH - Tuberculosis Grants       (100,000)         MDH - Non-Opicid Pain Management       (750,000)         MDH - Heattits C Funding       (1300,000)         MDH - Heapatitis C Funding       (1300,000)         MDH - Prescription Drug Board       (750,000)         MDH - MCO Report       (1000,000)         DHS - Two Gen. Grant       (950,000)         Labor - EARN Opportunity Zones       (2,500,000)         DPSCS - Staffing Study       (500,000)         DPCS - Staffing Study       (2000,000)         DHC - Promise Plus       (2,119,250)         MHEC - Promise Plus       (2,125,000)         DHCD - SEED Community Development Anchor Institution Fund       (250,000)         DHCO - Technology Transfer       (250,000)         TEDCO - Technology Transfer       (250,000)         MDE - Hazardous Waste       (200,000)         Reserve Fund - Sunny Day       (460,000)         MDE - Longitudinal Data Center Contract       (500,000)	MDH Disproportionate Hospital Share	9,109,143
Specific Reversions       15,151,265         FY 2020 Restricted Funding       (3,678,339)         Comptroller - Cash Campaign of Maryland       (200,000)         Comptroller - Cash Campaign of Maryland       (200,000)         Comptroller - Twiste Letter Ruling Process       (255,946)         MDH - Tuberculosis Grants       (100,000)         MDH - Bed Registry       (100,000)         MDH - Non-Opioid Pain Management       (750,000)         MDH - Hepatitis C Funding       (1,300,000)         MDH - Hepatitis C Funding       (1,000,000)         MDH - MCO Report       (1,000,000)         Labor - EARN Opportunity Zones       (2,500,000)         DPSCS - Staffing Study       (500,000)         DPSCS - Correctional Officer Salary Enhancement       (7,000,000)         MHEC - Promise Pus       (12,25,000)         DHCD - SEED Community Development Anchor Institution Fund       (2,500,000)         DHCD - SEED Community Development Anchor Institution Fund       (2,500,000)         DHCD - SEED Community Zones       (13,980,000)         MDEC - Technology Transfer       (250,000)         TEDCO - Opportunity Zones       (250,000)         MDE - Hazardous Waste       (200,000)         MSDE - Longitudinal Dta Center Contract       (500,000) <t< td=""><td>MDH Audited Claims</td><td>3,000,000</td></t<>	MDH Audited Claims	3,000,000
Specific Reversions         FY 2020 Restricted Funding         GOCPVVS - Baltimore City Crime Prevention Initiative       \$ (3,678,339)         Comptroller - Cash Campaign of Maryland       (200,000)         Comptroller - Private Letter Ruling Process       (255,946)         MDH - Tuberculosis Grants       (100,000)         MDH - Sed Registry       (100,000)         MDH - Childhood Neurodevelopmental Disorders       (1,800,000)         MDH - Hepatitis C Funding       (1,300,000)         MDH - Hepatitis C Funding       (1,000,000)         DH - Sec Grant       (950,000)         DBHS - Two Gen. Grant       (950,000)         DPSCS - Staffing Study       (500,000)         DPSCS - Staffing Study       (2,500,000)         DHCD - SEED Community Development Anchor Institution Fund       (2,500,000)         DHCD - SEED community Development Anchor Institution Fund       (2,500,000)         DHCD - SEED Community Development Anchor Institution Fund       (2,500,000)         MEC - Promise Program IT Upgrades       (13,980,000)         MEC - Step Community Development       (12,50,000)         TEDCO - Technology Transfer       (2500,000)         MEC - Nonging Program IT Upgrades       (12,543,998)         MSDE - Longitudinal Data Center Contract       (500,000) <t< td=""><td>Ch. 605 of 2020 - Public Safety - 9-1-1 Fees</td><td>42,122</td></t<>	Ch. 605 of 2020 - Public Safety - 9-1-1 Fees	42,122
FY 2020 Restricted Funding       \$ (3,678,339)         COmptroller - Cash Campaign of Maryland       (200,000)         Comptroller - Private Letter Ruling Process       (255,946)         MDH - Tuberculosis Grants       (100,000)         MDH - Non-Opioid Pain Management       (750,000)         MDH - Head Registry       (100,000)         MDH - Hepatitis C Funding       (1,300,000)         MDH - Hepatitis C Funding       (1,300,000)         MDH - MCO Report       (1,000,000)         DPSCS - Staffing Study       (500,000)         DPSCS - Correctional Officer Salary Enhancement       (7,000,000)         DHCD - SEED Community Development Anchor Institution Fund       (2,500,000)         DPSCS - Correctional Officer Salary Enhancement       (1,25,000)         DHCD - SEED Community Development Anchor Institution Fund       (2,500,000)         DHCD - SEED Community Development Anchor Institution Fund       (2,500,000)         DHCD - SEED Community Daves       (13,980,000)         MEC - Promise Plus       (12,500,000)         Commerce - MEDAAF       (125,0000)         TEDCO - Technology Transfer       (250,000)         CDO - Technology Transfer       (250,000)         MDE - Hazardous Waste       (200,000)         Reserve Fund - Sunny Day       (460,000)		\$ 15,151,265
GOCPYVS - Baltimore City Crime Prevention Initiative\$ (3,678,339)Comptroller - Cash Campaign of Mayland(200,000)Comptroller - Private Letter Ruling Process(255,946)MDH - Tuberculosis Grants(100,000)MDH - Bed Registry(100,000)MDH - Childhood Neurodevelopmental Disorders(1,800,000)MDH - Hepatitis C Funding(1,300,000)MDH - Hepatitis C Funding(1,300,000)MDH - Hepatitis C Funding(1,000,000)MDH - MCO Report(1,000,000)DHS - Two Gen, Grant(950,000)Labor - EARN Opportunity Zones(2,500,000)DPSCS - Staffing Study(500,000)DPSCS - Correctional Officer Salary Enhancement(7,000,000)DHCD - StED Community Development Anchor Institution Fund(2,500,000)DHCD - StED Community Development Anchor Institution Fund(2,500,000)DHCD - StED Community Development Anchor Institution Fund(2,500,000)DHCD - StED Community Daves(13,980,000)MBE - Hazardous Waste(200,000)Reserve Fund - Sunny Day(460,000)DBM - Excess FV 20 COLA Funding(12,543,998)MSDE - TIF Funding(2,514,340)MHEC - Community College Promise Scholarship(388,000)MHEC - Community College Promise Scholarship(284,377)Agriculture - Dairy Margin Coverage Program Subsidy(216,253)MHEC - Community College Promise Scholarship(284,375)DolT - Automated Election Management System(234,375)Solary Saings(2500,000)MHEC - Maryland Community Co	Specific Reversions	
Comptroller - Cash Campaign of Maryland(200,000)Comptroller - Private Letter Ruling Process(255,946)MDH - Tuberculosis Grants(100,000)MDH - Bed Registry(100,000)MDH - Non-Opioid Pain Management(750,000)MDH - Childhood Neurodevelopmental Disorders(1,800,000)MDH - Hepatitis C Funding(1,300,000)MDH - Prescription Drug Board(750,000)MDH - MCO Report(1,000,000)DHS - Two Gen. Grant(950,000)Labor - EARN Opportunity Zones(2,500,000)DPSCS - Correctional Officer Salary Enhancement(7,000,000)MHEC - Promise Program IT Upgrades(125,000)DHCD - SEED Community Development Anchor Institution Fund(2,500,000)DHCD - SEED Community Zones(230,000)DHCD - SEED Community Development Anchor Institution Fund(2,500,000)DHCD - SEED Community Development Anchor Institution Fund(2,500,000)DHCD - SEED Community Zones(13,980,000)MHEC - Promise Program IT Upgrades(13,980,000)MHEC - Step Comporting Zones(13,980,000)MDE - Hazardous Waste(200,000)DBM - Excess FY 20 COLA Funding(12,543,998)MSDE - TIF Funding(12,543,998)MSDE - Longitudinal Data Center Contract(328,000)Uibrary Agency - Montgomery County Retirement(328,000)MHEC - Community College Promise Scholarship(243,387)Agriculture - Dairy Margin Coverage Program Subsidy(216,253)MDH - BHA Administrative Services Organization (ASO) contract savings(237,500)<	FY 2020 Restricted Funding	
Comptroller - Private Letter Ruling Process(255,946)MDH - Tuberculosis Grants(100,000)MDH - Bed Registry(100,000)MDH - Non-Opicid Pain Management(750,000)MDH - Childhood Neurodevelopmental Disorders(1,800,000)MDH - Hepatitis C Funding(1,300,000)MDH - Hepatitis C Funding(1,300,000)MDH - MCO Report(1,000,000)DHS - Two Gen. Grant(950,000)Labor - EARN Opportunity Zones(2,500,000)DPSCS - Staffing Study(500,000)DPSCS - Correctional Officer Salary Enhancement(7,000,000)MHEC - Promise Program IT Upgrades(125,000)DHCD - SEED Community Development Anchor Institution Fund(2,500,000)DHCD - Saltimore Regional Neighborhood Initiative(175,000)Commerce - MEDAAF(200,000)TEDCO - Technology Transfer(220,000)MBC - Hzaradous Waste(200,000)MBC - Longitudinal Data Center Contract(500,000)MBSE - TIF Funding(2,514,340)MSDE - Longitudinal Data Center Contract(500,000)Library Agency - Montgomery County Retirement(78,872)MHEC - Community College Optional Retirement(28,000)MHEC - Community College Promise Scholarship(24,387)Agriculture - Dairy Margin Coverage Program Subsidy(216,253)MDH - BHA Administrative Services Organization (ASO) contract savings(28,000)DPSCS - Salary Savings(200,000)MHEC - Maryland Community College Promise Scholarship(24,387)Agriculture - Dairy Margin Coverag	GOCPYVS - Baltimore City Crime Prevention Initiative	\$ (3,678,339)
MDHTuberculosis Grants(100,000)MDHBed Registry(100,000)MDHNon-Opioid Pain Management(750,000)MDHChildhood Neurodevelopmental Disorders(1,800,000)MDHHepatitis C Funding(1,300,000)MDHHepatitis C Funding(1,000,000)MDHHepatitis C Funding(1,000,000)MDHMCO Report(1,000,000)DHSTwo Gen. Grant(950,000)LaborEARN Opportunity Zones(2,500,000)DPSCSStaffing Study(500,000)DPSCSCorrectional Officer Salary Enhancement(7,000,000)MHECPromise Plus(2,119,250)MHECPromise Program IT Upgrades(125,000)DHCDSEED Community Development Anchor Institution Fund(2,500,000)DHCDBaltimore Regional Neighborhood Initiative(175,000)Commerce - MEDAAF(200,000)TEDCOTechnology Transfer(250,000)TEDCOOpportunity Zones(200,000)MDEHazardous Waste(200,000)MSDETIF Funding(2,514,340)MSDETIF Funding(2,514,340)MSDECommunity College Optional Retirement(328,000)MHECCommunity College Promise Scholarship(243,387)Agriculture - Dairy Margin Coverage Program Subsidy(216,253)MDHBHA Administrative Services Organization (ASO) contract savings(237,500)DOT- Automated Election Management System(243,387)Agriculture - Dairy Margin Co	Comptroller - Cash Campaign of Maryland	(200,000)
MDH - Bed Registry(10,000)MDH - Non-Opioid Pain Management(750,000)MDH - Childhood Neurodevelopmental Disorders(1,800,000)MDH - Hepatitis C Funding(1,300,000)MDH - Prescription Drug Board(750,000)MDH - MCO Report(1,000,000)DHS - Two Gen, Grant(950,000)Labor - EARN Opportunity Zones(2,500,000)DPSCS - Staffing Study(500,000)DPSCS - Correctional Officer Salary Enhancement(7,000,000)MHEC - Promise Plus(2,119,250)MHEC - Promise Plus(125,000)DHCD - SEED Community Development Anchor Institution Fund(2,500,000)DHCD - SetED Community Development Anchor Institution Fund(2,500,000)DHCD - SetD Containty Development Anchor Institution Fund(2,50,000)DHCD - SetD Containty Development Anchor Institution Fund(2,500,000)DHCD - SetD Containty Development Anchor Institution Fund(2,500,000)DHCD - SetD Containty Development Anchor Institution Fund(2,50,000)DEDC - Opportunity Zones(13,980,000)MDE - Hazardous Waste(200,000)Reserve Fund - Sunny Day(460,000)MSDE - Ingitudinal Data Center Contract(500,000)Library Agency - Montgomery County Retirement(787,872)MHEC - Community College Optional Retirement(328,000)MHEC - Community College Program Subsidy(216,253)MHEC - Community College Program Subsidy(216,253)MHEC - Dairy Margin Coverage Program Subsidy(216,253)MDH - BHA Administrative Services Organization (A	Comptroller - Private Letter Ruling Process	(255,946)
MDH - Non-Opioid Pain Management(750,000)MDH - Childhood Neurodevelopmental Disorders(1,800,000)MDH - Hepatitis C Funding(1,300,000)MDH - Prescription Drug Board(750,000)MDH - MCO Report(1,000,000)DHS - Two Gen. Grant(950,000)Labor - EARN Opportunity Zones(2,500,000)DPSCS - Staffing Study(500,000)DPSCS - Correctional Officer Salary Enhancement(7,000,000)MHEC - Promise Plus(2,119,250)MHEC - Promise Program IT Upgrades(125,000)DHCD - SEED Community Development Anchor Institution Fund(2,500,000)DHCD - SEED Community Development Anchor Institution Fund(125,000)DHCD - SEED Community Development Anchor Institution Fund(2,500,000)DHCD - Baltimore Regional Neighborhood Initiative(113,980,000)MDE - Hazardous Waste(200,000)MEC - Technology Transfer(250,000)TEDCO - Opportunity Zones(13,980,000)MDE - Hazardous Waste(200,000)MSDE - TIF Funding(12,543,998)MSDE - TIF Funding(2,514,340)MSDE - Longitudinal Data Center Contract(500,000)Library Agency - Montgomery County Retirement(787,872)MHEC - Community College Promise Scholarship(243,387)Agriculture - Dairy Margin Coverage Program Subsidy(216,253)MDH - BHA Administrative Services Organization (ASO) contract savings(287,500)DPSCS - Salary Savings(2,500,000)MHEC - Maryland Community College Promise Scholarship(3,00,000)<	MDH - Tuberculosis Grants	(100,000)
MDH - Childhood Neurodevelopmental Disorders(1,800,000)MDH - Hepatitis C Funding(1,300,000)MDH - Prescription Drug Board(750,000)MDH - MCO Report(1,000,000)DHS - Two Gen. Grant(950,000)Labor - EARN Opportunity Zones(2,500,000)DPSCS - Staffing Study(500,000)MHEC - Promise Plus(2,119,250)MHEC - Promise Plus(2,119,250)MHEC - Promise Program IT Upgrades(125,000)DHCD - SEED Community Development Anchor Institution Fund(2,500,000)DHCD - SEED Community Daves(13,980,000)MDE - Hazardous Waste(200,000)Reserve Fund - Sunny Day(460,000)DBM - Excess FV 20 COLA Funding(12,543,998)MSDE - TIF Funding(2,514,340)MSDE - Longitudinal Data Center Contract(500,000)Library Agency - Montgomery County Retirement(328,000)MHEC - Community College Optional Retirement(328,000)MHEC - Community College Promise Scholarship(24,387)Agriculture - Dairy Margin Coverage Program Subsidy(216,253)MDH - BHA Administrative Services Organization (ASO) contract savings(287,500)DPSCS - Salary Savings(287,500)DPSCS - Salary Savings(287,500)	MDH - Bed Registry	(100,000)
MDH - Hepatitis C Funding(1,300,000)MDH - Prescription Drug Board(750,000)MDH - MCO Report(1,000,000)DHS - Two Gen. Grant(950,000)Labor - EARN Opportunity Zones(2,500,000)DPSCS - Staffing Study(500,000)DPSCS - Correctional Officer Salary Enhancement(7,000,000)MHEC - Promise Plus(2,119,250)MHEC - Promise Plus(125,000)DHCD - SEED Community Development Anchor Institution Fund(2,500,000)DHCD - SEED Community Development Anchor Institution Fund(2,500,000)DHCD - Selt Community Development Anchor Institution Fund(2,500,000)MEC - Opportunity Zones(13,980,000)MBE - Hazardous Waste(200,000)Reserve Fund - Sunny Day(460,000)DBM - Excess FY 20 COLA Funding(12,543,998)MSDE - TIF Funding(2,514,340)MHEC - Community College Optional Retirement(328,000)MHEC - Community College Promise Scholarship(7,875,000)\$(66,492,745)Legislative ReductionsGOCPYVS - Children and Parent Resource Group\$<	MDH - Non-Opioid Pain Management	(750,000)
MDH - Prescription Drug Board(750,000)MDH - MCO Report(1,000,000)DHS - Two Gen, Grant(950,000)Labor - EARN Opportunity Zones(2,500,000)DPSCS - Staffing Study(500,000)DPSCS - Correctional Officer Salary Enhancement(7,000,000)MHEC - Promise Plus(2,119,250)MHEC - Promise Plus(2,119,250)DHCD - SEED Community Development Anchor Institution Fund(2,500,000)DHCD - SEED Community Development Anchor Institution Fund(2,500,000)DHCD - Saltimore Regional Neighborhood Initiative(175,000)Commerce - MEDAAF(1,250,000)TEDCO - Technology Transfer(250,000)TEDCO - Opportunity Zones(13,980,000)MDE - Hazardous Waste(200,000)Reserve Fund - Sunny Day(460,000)DBM - Excess FY 20 COLA Funding(12,543,998)MSDE - Iongitudinal Data Center Contract(500,000)Library Agency - Montgomery County Retirement(328,000)MHEC - Community College Optional Retirement(328,000)MHEC - Community College Promise Scholarship(24,387)Agriculture - Dairy Margin Coverage Program Subsidy(216,253)MDH - BHA Administrative Services Organization (ASO) contract savings(287,500)DPSCS - Salary Savings(2,200,000)MHEC - Maryland Community College Promise Scholarship(3,000,000)	MDH - Childhood Neurodevelopmental Disorders	(1,800,000)
MDH - MCO Report(1,000,000)DHS - Two Gen. Grant(950,000)Labor - EARN Opportunity Zones(2,500,000)DPSCS - Staffing Study(500,000)DPSCS - Correctional Officer Salary Enhancement(7,000,000)MHEC - Promise Plus(2,119,250)MHEC - Promise Program IT Upgrades(125,000)DHCD - SEED Community Development Anchor Institution Fund(2,500,000)DHCD - SEED Community Development Anchor Institution Fund(2,500,000)DHCD - Baltimore Regional Neighborhood Initiative(175,000)Commerce - MEDAAF(1250,000)TEDCO - Technology Transfer(250,000)MDE - Hazardous Waste(200,000)Reserve Fund - Sunny Day(460,000)DBM - Excess FY 20 COLA Funding(2,514,340)MSDE - Longitudinal Data Center Contract(500,000)Library Agency - Montgomery County Retirement(328,000)MHEC - Community College Optional Retirement(328,000)MHEC - Community College Promise Scholarship(156,500)DoIT - Automated Election Management System(234,387)Agriculture - Dairy Margin Coverage Program Subsidy(216,253)MDH - BHA Administrative Services Organization (ASO) contract savings(287,500)DPSCS - Salary Savings(2,500,000)MHEC - Maryland Community College Promise Scholarship(3,000,000)	MDH - Hepatitis C Funding	(1,300,000)
DHS - Two Gen. Grant(950,000)Labor - EARN Opportunity Zones(2,500,000)DPSCS - Staffing Study(500,000)DPSCS - Correctional Officer Salary Enhancement(7,000,000)MHEC - Promise Plus(2,119,250)MHEC - Promise Program IT Upgrades(125,000)DHCD - SEED Community Development Anchor Institution Fund(2,500,000)DHCD - SetED Community Development Anchor Institution Fund(2,500,000)DHCD - Baltimore Regional Neighborhood Initiative(175,000)Commerce - MEDAAF(1,250,000)TEDCO - Technology Transfer(250,000)TEDCO - Opportunity Zones(13,980,000)MDE - Hazardous Waste(200,000)Reserve Fund - Sunny Day(460,000)DBM - Excess FY 20 COLA Funding(12,543,998)MSDE - TIF Funding(2,514,340)MSDE - Longitudinal Data Center Contract(500,000)Library Agency - Montgomery County Retirement(78,7872)MHEC - Community College Optional Retirement(328,000)MHEC - Community College Promise Scholarship(234,387)Agriculture - Dairy Margin Coverage Program Subsidy(216,253)MDH - BHA Administrative Services Organization (ASO) contract savings(287,500)DPSCS - Salary Savings(2,500,000)MHEC - Maryland Community College Promise Scholarship(3,000,000)	MDH - Prescription Drug Board	(750,000)
Labor - EARN Opportunity Zones(2,500,000)DPSCS - Staffing Study(500,000)DPSCS - Correctional Officer Salary Enhancement(7,000,000)MHEC - Promise Plus(2,119,250)MHEC - Promise Program IT Upgrades(125,000)DHCD - SEED Community Development Anchor Institution Fund(2,500,000)DHCD - SEED Community Development Anchor Institution Fund(2,500,000)DHCD - Baltimore Regional Neighborhood Initiative(175,000)Commerce - MEDAAF(1,250,000)TEDCO - Technology Transfer(250,000)TEDCO - Opportunity Zones(13,980,000)MDE - Hazardous Waste(200,000)Reserve Fund - Sunny Day(460,000)DBM - Excess FY 20 COLA Funding(12,543,998)MSDE - TIF Funding(2,514,340)MSDE - Longitudinal Data Center Contract(500,000)Library Agency - Montgomery County Retirement(787,872)MHEC - Community College Optional Retirement(328,000)MHEC - Community College Promise Scholarship(216,553)MDI - BHA Administrative Services Organization (ASO) contract savings(287,500)DPSCS - Salary Savings(2,500,000)MHEC - Maryland Community College Promise Scholarship(3,000,000)	MDH - MCO Report	(1,000,000)
DPSCS - Staffing Study(500,000)DPSCS - Correctional Officer Salary Enhancement(7,000,000)MHEC - Promise Plus(2,119,250)MHEC - Promise Program IT Upgrades(125,000)DHCD - SEED Community Development Anchor Institution Fund(2,500,000)DHCD - Baltimore Regional Neighborhood Initiative(175,000)Commerce - MEDAAF(1,250,000)TEDCO - Technology Transfer(250,000)MDE - Hazardous Waste(200,000)MSDE - Hazardous Waste(200,000)Reserve Fund - Sunny Day(460,000)DBM - Excess FY 20 COLA Funding(12,543,998)MSDE - TIF Funding(2,514,340)MSDE - Longitudinal Data Center Contract(500,000)Library Agency - Montgomery County Retirement(7,87,872)MHEC - Community College Optional Retirement(328,000)MHEC - Community College Promise Scholarship(243,387)Agriculture - Dairy Margin Coverage Program Subsidy(216,253)MDH - BHA Administrative Services Organization (ASO) contract savings(287,500)DPSCS - Salary Savings(2,500,000)MHEC - Maryland Community College Promise Scholarship(3,000,000)	DHS - Two Gen. Grant	(950,000)
DPSCS - Staffing Study(500,000)DPSCS - Correctional Officer Salary Enhancement(7,000,000)MHEC - Promise Plus(2,119,250)MHEC - Promise Program IT Upgrades(125,000)DHCD - SEED Community Development Anchor Institution Fund(2,500,000)DHCD - Baltimore Regional Neighborhood Initiative(175,000)Commerce - MEDAAF(1,250,000)TEDCO - Technology Transfer(250,000)MDE - Hazardous Waste(200,000)MSDE - Hazardous Waste(200,000)Reserve Fund - Sunny Day(460,000)DBM - Excess FY 20 COLA Funding(12,543,998)MSDE - TIF Funding(2,514,340)MSDE - Longitudinal Data Center Contract(500,000)Library Agency - Montgomery County Retirement(7,87,872)MHEC - Community College Optional Retirement(328,000)MHEC - Community College Promise Scholarship(243,387)Agriculture - Dairy Margin Coverage Program Subsidy(216,253)MDH - BHA Administrative Services Organization (ASO) contract savings(287,500)DPSCS - Salary Savings(2,500,000)MHEC - Maryland Community College Promise Scholarship(3,000,000)	Labor - EARN Opportunity Zones	(2,500,000)
DPSCS - Correctional Officer Salary Enhancement(7,000,000)MHEC - Promise Plus(2,119,250)MHEC - Promise Program IT Upgrades(125,000)DHCD - SEED Community Development Anchor Institution Fund(2,500,000)DHCD - Baltimore Regional Neighborhood Initiative(175,000)Commerce - MEDAAF(1,250,000)TEDCO - Technology Transfer(250,000)MDE - Hazardous Waste(200,000)MSDE - Hazardous Waste(200,000)Reserve Fund - Sunny Day(460,000)DBM - Excess FY 20 COLA Funding(12,543,998)MSDE - TIF Funding(2,514,340)MSDE - Longitudinal Data Center Contract(500,000)Library Agency - Montgomery County Retirement(787,872)MHEC - Community College Optional Retirement(328,000)MHEC - Community College Promise Scholarship(234,387)Agriculture - Dairy Margin Coverage Program Subsidy(216,253)MDH - BHA Administrative Services Organization (ASO) contract savings(287,500)DPSCS - Salary Savings(2,500,000)MHEC - Maryland Community College Promise Scholarship(3,000,000)	DPSCS - Staffing Study	
MHEC - Promise Plus(2,119,250)MHEC - Promise Program IT Upgrades(125,000)DHCD - SEED Community Development Anchor Institution Fund(2,500,000)DHCD - Baltimore Regional Neighborhood Initiative(175,000)Commerce - MEDAAF(1,250,000)TEDCO - Technology Transfer(250,000)TEDCO - Opportunity Zones(13,980,000)MDE - Hazardous Waste(200,000)Reserve Fund - Sunny Day(460,000)DBM - Excess FY 20 COLA Funding(12,543,998)MSDE - TIF Funding(2,514,340)MSDE - Longitudinal Data Center Contract(500,000)Library Agency - Montgomery County Retirement(787,872)MHEC - Community College Optional Retirement(328,000)MHEC - Community College Promise Scholarship(234,387)Agriculture - Dairy Margin Coverage Program Subsidy(216,253)MDH - BHA Administrative Services Organization (ASO) contract savings(287,500)DPSCS - Salary Savings(2,500,000)MHEC - Maryland Community College Promise Scholarship(3,000,000)		(7,000,000)
MHEC - Promise Program IT Upgrades(125,000)DHCD - SEED Community Development Anchor Institution Fund(2,500,000)DHCD - Baltimore Regional Neighborhood Initiative(175,000)Commerce - MEDAAF(1,250,000)TEDCO - Technology Transfer(250,000)TEDCO - Technology Transfer(250,000)MDE - Hazardous Waste(200,000)Reserve Fund - Sunny Day(460,000)DBM - Excess FY 20 COLA Funding(12,543,998)MSDE - TIF Funding(2,514,340)MSDE - Longitudinal Data Center Contract(500,000)Library Agency - Montgomery County Retirement(787,872)MHEC - Community College Optional Retirement(328,000)MHEC - Community College Promise Scholarship(234,387)Agriculture - Dairy Margin Coverage Program Subsidy(216,253)MDH - BHA Administrative Services Organization (ASO) contract savings(287,500)DPSCS - Salary Savings(2,500,000)MHEC - Maryland Community College Promise Scholarship(3,000,000)		(2,119,250)
DHCD - SEED Community Development Anchor Institution Fund(2,500,000)DHCD - Baltimore Regional Neighborhood Initiative(175,000)Commerce - MEDAAF(1,250,000)TEDCO - Technology Transfer(250,000)TEDCO - Opportunity Zones(13,980,000)MDE - Hazardous Waste(200,000)Reserve Fund - Sunny Day(460,000)DBM - Excess FY 20 COLA Funding(12,543,998)MSDE - TIF Funding(2,514,340)MSDE - Longitudinal Data Center Contract(500,000)Library Agency - Montgomery County Retirement(787,872)MHEC - Community College Optional Retirement(328,000)MHEC - Community College Promise Scholarship(7,875,000)\$ (156,500)DolT- Automated Election Management SystemAgriculture - Dairy Margin Coverage Program Subsidy(216,253)MDH - BHA Administrative Services Organization (ASO) contract savings(287,500)DPSCS - Salary Savings(2,500,000)MHEC - Maryland Community College Promise Scholarship(3,000,000)	MHEC - Promise Program IT Upgrades	
DHCD - Baltimore Regional Neighborhood Initiative(175,000)Commerce - MEDAAF(1,250,000)TEDCO - Technology Transfer(250,000)TEDCO - Opportunity Zones(13,980,000)MDE - Hazardous Waste(200,000)Reserve Fund - Sunny Day(460,000)DBM - Excess FY 20 COLA Funding(12,543,998)MSDE - TIF Funding(2,514,340)MSDE - Longitudinal Data Center Contract(500,000)Library Agency - Montgomery County Retirement(787,872)MHEC - Community College Optional Retirement(328,000)MHEC - Community College Promise Scholarship(7,875,000)\$(66,492,745)Legislative ReductionsGOCPYVS - Children and Parent Resource Group\$DIT - Automated Election Management System(234,387)Agriculture - Dairy Margin Coverage Program Subsidy(216,253)MDH - BHA Administrative Services Organization (ASO) contract savings(287,500)DPSCS - Salary Savings(2,500,000)MHEC - Maryland Community College Promise Scholarship(3,000,000)		
Commerce - MEDAAF(1,250,000)TEDCO - Technology Transfer(250,000)TEDCO - Opportunity Zones(13,980,000)MDE - Hazardous Waste(200,000)Reserve Fund - Sunny Day(460,000)DBM - Excess FY 20 COLA Funding(12,543,998)MSDE - TIF Funding(2,514,340)MSDE - Longitudinal Data Center Contract(500,000)Library Agency - Montgomery County Retirement(787,872)MHEC - Community College Optional Retirement(328,000)MHEC - Community College Promise Scholarship(7,875,000)\$(66,492,745)Legislative Reductions(234,387)Agriculture - Dairy Margin Coverage Program Subsidy(216,253)MDH - BHA Administrative Services Organization (ASO) contract savings(287,500)DPSCS - Salary Savings(2,500,000)MHEC - Maryland Community College Promise Scholarship(3,000,000)		
TEDCO - Technology Transfer(250,000)TEDCO - Opportunity Zones(13,980,000)MDE - Hazardous Waste(200,000)Reserve Fund - Sunny Day(460,000)DBM - Excess FY 20 COLA Funding(12,543,998)MSDE - TIF Funding(2,514,340)MSDE - Longitudinal Data Center Contract(500,000)Library Agency - Montgomery County Retirement(787,872)MHEC - Community College Optional Retirement(328,000)MHEC - Community College Promise Scholarship(7,875,000)Legislative ReductionsGOCPYVS - Children and Parent Resource Group\$ (156,500)DoIT - Automated Election Management System(234,387)Agriculture - Dairy Margin Coverage Program Subsidy(216,253)MDH - BHA Administrative Services Organization (ASO) contract savings(287,500)DPSCS - Salary Savings(2,500,000)MHEC - Maryland Community College Promise Scholarship(3,000,000)		
TEDCO - Opportunity Zones(13,980,000)MDE - Hazardous Waste(200,000)Reserve Fund - Sunny Day(460,000)DBM - Excess FY 20 COLA Funding(12,543,998)MSDE - TIF Funding(2,514,340)MSDE - Longitudinal Data Center Contract(500,000)Library Agency - Montgomery County Retirement(787,872)MHEC - Community College Optional Retirement(328,000)MHEC - Community College Promise Scholarship(7,875,000) <b>Legislative Reductions</b> (234,387)GOCPYVS - Children and Parent Resource Group\$ (156,500)DolT - Automated Election Management System(234,387)Agriculture - Dairy Margin Coverage Program Subsidy(216,253)MDH - BHA Administrative Services Organization (ASO) contract savings(287,500)DPSCS - Salary Savings(2,500,000)MHEC - Maryland Community College Promise Scholarship(3,000,000)	TEDCO - Technology Transfer	
MDE - Hazardous Waste(200,000)Reserve Fund - Sunny Day(460,000)DBM - Excess FY 20 COLA Funding(12,543,998)MSDE - TIF Funding(2,514,340)MSDE - Longitudinal Data Center Contract(500,000)Library Agency - Montgomery County Retirement(787,872)MHEC - Community College Optional Retirement(328,000)MHEC - Community College Promise Scholarship(7,875,000) <b>Legislative Reductions</b> GOCPYVS - Children and Parent Resource Group\$ (156,500)DolT - Automated Election Management System(234,387)Agriculture - Dairy Margin Coverage Program Subsidy(216,253)MDH - BHA Administrative Services Organization (ASO) contract savings(287,500)DPSCS - Salary Savings(2,500,000)MHEC - Maryland Community College Promise Scholarship(3,000,000)		
Reserve Fund - Sunny Day(460,000)DBM - Excess FY 20 COLA Funding(12,543,998)MSDE - TIF Funding(2,514,340)MSDE - Longitudinal Data Center Contract(500,000)Library Agency - Montgomery County Retirement(787,872)MHEC - Community College Optional Retirement(328,000)MHEC - Community College Promise Scholarship(7,875,000)\$(66,492,745)Legislative ReductionsGOCPYVS - Children and Parent Resource GroupDoIT - Automated Election Management System(234,387)Agriculture - Dairy Margin Coverage Program Subsidy(216,253)MDH - BHA Administrative Services Organization (ASO) contract savings(287,500)DPSCS - Salary Savings(2,500,000)MHEC - Maryland Community College Promise Scholarship(3,000,000)		
DBM - Excess FY 20 COLA Funding(12,543,998)MSDE - TIF Funding(2,514,340)MSDE - Longitudinal Data Center Contract(500,000)Library Agency - Montgomery County Retirement(787,872)MHEC - Community College Optional Retirement(328,000)MHEC - Community College Promise Scholarship(7,875,000) <b>Eegislative Reductions</b> GOCPYVS - Children and Parent Resource Group\$ (156,500)DolT - Automated Election Management System(234,387)Agriculture - Dairy Margin Coverage Program Subsidy(216,253)MDH - BHA Administrative Services Organization (ASO) contract savings(287,500)DPSCS - Salary Savings(2,500,000)MHEC - Maryland Community College Promise Scholarship(3,000,000)	Reserve Fund - Sunny Day	
MSDE - TIF Funding(2,514,340)MSDE - Longitudinal Data Center Contract(500,000)Library Agency - Montgomery County Retirement(787,872)MHEC - Community College Optional Retirement(328,000)MHEC - Community College Promise Scholarship(7,875,000)\$(66,492,745)Legislative ReductionsGOCPYVS - Children and Parent Resource Group\$DoIT- Automated Election Management System(234,387)Agriculture - Dairy Margin Coverage Program Subsidy(216,253)MDH - BHA Administrative Services Organization (ASO) contract savings(287,500)DPSCS - Salary Savings(2,500,000)MHEC - Maryland Community College Promise Scholarship(3,000,000)		
MSDE - Longitudinal Data Center Contract(500,000)Library Agency - Montgomery County Retirement(787,872)MHEC - Community College Optional Retirement(328,000)MHEC - Community College Promise Scholarship(7,875,000)\$ (66,492,745)\$ (66,492,745)Legislative ReductionsGOCPYVS - Children and Parent Resource Group\$ (156,500)DoIT- Automated Election Management System(234,387)Agriculture - Dairy Margin Coverage Program Subsidy(216,253)MDH - BHA Administrative Services Organization (ASO) contract savings(287,500)DPSCS - Salary Savings(2,500,000)MHEC - Maryland Community College Promise Scholarship(3,000,000)	-	
Library Agency - Montgomery County Retirement(787,872)MHEC - Community College Optional Retirement(328,000)MHEC - Community College Promise Scholarship(7,875,000)\$ (66,492,745)\$ (66,492,745)Legislative ReductionsGOCPYVS - Children and Parent Resource Group\$ (156,500)DoIT- Automated Election Management System(234,387)Agriculture - Dairy Margin Coverage Program Subsidy(216,253)MDH - BHA Administrative Services Organization (ASO) contract savings(287,500)DPSCS - Salary Savings(2,500,000)MHEC - Maryland Community College Promise Scholarship(3,000,000)		
MHEC - Community College Optional Retirement MHEC - Community College Promise Scholarship(328,000) (7,875,000)Legislative Reductions(66,492,745)GOCPYVS - Children and Parent Resource Group DoIT- Automated Election Management System Agriculture - Dairy Margin Coverage Program Subsidy MDH - BHA Administrative Services Organization (ASO) contract savings DPSCS - Salary Savings MHEC - Maryland Community College Promise Scholarship(238,000) (7,875,000)MHEC - Maryland Community College Promise Scholarship(238,000) (216,253)		
MHEC - Community College Promise Scholarship(7,875,000)Legislative Reductions(66,492,745)GOCPYVS - Children and Parent Resource Group\$ (156,500)DoIT- Automated Election Management System(234,387)Agriculture - Dairy Margin Coverage Program Subsidy(216,253)MDH - BHA Administrative Services Organization (ASO) contract savings(287,500)DPSCS - Salary Savings(2,500,000)MHEC - Maryland Community College Promise Scholarship(3,000,000)		
Legislative ReductionsGOCPYVS - Children and Parent Resource Group\$ (156,500)DoIT- Automated Election Management System(234,387)Agriculture - Dairy Margin Coverage Program Subsidy(216,253)MDH - BHA Administrative Services Organization (ASO) contract savings(287,500)DPSCS - Salary Savings(2,500,000)MHEC - Maryland Community College Promise Scholarship(3,000,000)		
Legislative Reductions\$ (156,500)GOCPYVS - Children and Parent Resource Group\$ (156,500)DoIT- Automated Election Management System(234,387)Agriculture - Dairy Margin Coverage Program Subsidy(216,253)MDH - BHA Administrative Services Organization (ASO) contract savings(287,500)DPSCS - Salary Savings(2,500,000)MHEC - Maryland Community College Promise Scholarship(3,000,000)		\$
GOCPYVS - Children and Parent Resource Group\$ (156,500)DoIT- Automated Election Management System(234,387)Agriculture - Dairy Margin Coverage Program Subsidy(216,253)MDH - BHA Administrative Services Organization (ASO) contract savings(287,500)DPSCS - Salary Savings(2,500,000)MHEC - Maryland Community College Promise Scholarship(3,000,000)		
DoIT- Automated Election Management System(234,387)Agriculture - Dairy Margin Coverage Program Subsidy(216,253)MDH - BHA Administrative Services Organization (ASO) contract savings(287,500)DPSCS - Salary Savings(2,500,000)MHEC - Maryland Community College Promise Scholarship(3,000,000)	-	
Agriculture - Dairy Margin Coverage Program Subsidy(216,253)MDH - BHA Administrative Services Organization (ASO) contract savings(287,500)DPSCS - Salary Savings(2,500,000)MHEC - Maryland Community College Promise Scholarship(3,000,000)		\$
MDH - BHA Administrative Services Organization (ASO) contract savings(287,500)DPSCS - Salary Savings(2,500,000)MHEC - Maryland Community College Promise Scholarship(3,000,000)		
DPSCS - Salary Savings(2,500,000)MHEC - Maryland Community College Promise Scholarship(3,000,000)		
MHEC - Maryland Community College Promise Scholarship (3,000,000)	5 5	
\$ (6,394,640)	MHEC - Maryland Community College Promise Scholarship	
		\$ (6,394,640)

#### STATE OF MARYLAND State Reserve Fund June 30, 2020 (In Dollars)

	Revenue Stabilization Account (Rainy Day)	Dedicated Purpose Account	Economic Development Opportunity (Sunny Day)	Catastrophic Event Account	
	A0101 (fund 0201)	A0201 (fund 0202)	A0301 (fund 0203)	A0401 (fund 0204)	Total
Beginning Balance - July 1, 2019	\$ 876,494,528.57	\$ 500.00	\$ 11,733,614.35	\$ 2,479,921.43	\$ 890,708,564.35
Investment Earnings	14,911,702.67				14,911,702.67
Replenishments	285,836,013.00	118,860,950.00	460,000.00	464,250.00	405,621,213.00
Distributions/Transfers		(a) (75,000,000.00)	(b) (5,000,000.00) (c)	866,018.48	(d) (79,133,981.52)
Ending Balance - June 30, 2020	\$ 1,177,242,244.24	\$ 43,861,450.00	\$ 7,193,614.35	\$ 3,810,189.91	\$ 1,232,107,498.50

Source: DAFRG110 & DAFRG400.

(a) Budget Amendment #042-20 \$20,000,000 transfer to MDH for Corona help was returned.

(a) Budget amendment #043-20 \$137,000,000 transfer to Dept. of Commerce for Corona help was returned.

(b) Transfers to Transportation Trust Fund (BA0021-20).

(c) JTY01T00 transfer to Dept of Commerce per DBM request.

(d) Transfers from DHCD



**Peter Franchot** *Comptroller* 

**David Farkas** Acting Director Bureau of Revenue Estimates

September 9, 2020

To: Honorable Peter Franchot Honorable Nancy K. Kopp Secretary David R. Brinkley

From: David Farkas Acting Director, Bureau of Revenue Estimates

Subject: Fiscal Year 2020 Revenues

General Fund (GF) revenues in Fiscal Year (FY) 2020 totaled \$18.634 billion, an increase of 2.4% over FY 2019, and 0.5%, or \$102.2 million, below the estimate. Excluding extraordinary revenue sources, revenues increased 1.3% from FY 2019.

Key Variances (\$ in Millions)						
Item	Dollar Variance	<b>\$ Variance</b> Rank	Percent Variance	% Variance Rank		
<b>Total General Fund</b>	-102.2	NA	-0.5%	NA		
Sales and Use Tax	-317.0	1	-6.4%	7		
Personal Income Tax	111.5	2	1.1%	13		
Insurance Premium Tax	44.2	3	12.6%	3		

- Personal Income Tax (PIT)
  - $\circ$  Revenue grew 4.2% and exceeded the estimate by 1.1%
  - Income tax withholding growth slowed, but remained strong, despite job losses
  - Much of the positive variance from estimate in non-withholding income tax was due to income earned in 2019, which was unaffected by the COVID-19 pandemic
- Corporate Income Tax (CIT)
  - $\circ~$  Revenue grew 1.8% and exceeded the estimate by 4.0%
  - Estimated payments slowed considerably in FY 2020 Q4, finishing the year 21.8% below FY 2019
  - Final payments grew around 8.0%

- Sales and Use Tax (SUT)
  - Revenue fell 3.7%, 6.4% below the estimate, reflecting delayed and forgone consumption of taxable goods due to the COVID-19 pandemic
  - Consumers shifted their reduced spending towards:
    - untaxed goods considered essential
    - remote, or online, sellers

# **Economic Conditions and Outlook**

The global COVID-19 pandemic (the pandemic) and efforts to contain it are the key economic factors in 2020. It is the worst global pandemic since the 1918 influenza pandemic and is causing the worst global economic contraction since the Great Depression. The current recession is different from other modern recessions in that it has been far more rapid in its onset and has elements of both a negative supply shock and the typical negative demand shock. Declines in employment and output that played out over a year in the Great Recession were surpassed within a few months during the pandemic.

Compared to peak employment in February 2020, Maryland lost 338,300 jobs by April (-13.9% of total) and is still down 232,100 jobs (-8.3%) as of the most recent data in July. Continuing Unemployment Insurance (UI) claims rose from around 30,000 a week to a high of 255,313 in mid-May and remain elevated at 176,795 as of mid-August. Note that part of the federal government response to the pandemic was to expand eligibility for UI. Since its peak in 2019 Q4, US GDP fell 10.4% in nominal dollar terms. The table on the next page shows the change in Maryland employment since February by industry.

This Section Intentionally Left Blank Continued on Next Page

	а	b	a*b
		Share of	
	Change since	Total	Growth
Industry	Feb.	Employment	Factor
Total	-8.3%	100%	-8.30%
Accommodations & Food Services	-24.2%	7.1%	-1.73%
Health Care & Social Assistance	-9.1%	13.6%	-1.24%
Admin & Waste Services	-15.0%	5.9%	-0.89%
Retail	-6.5%	10.3%	-0.67%
Arts, Entertainment, & Rec	-40.2%	1.1%	-0.45%
Professional & Technical Services	-4.6%	9.9%	-0.45%
Other Services	-9.2%	4.1%	-0.38%
Transportation & Utilities	-10.5%	3.6%	-0.38%
Manufacturing	-6.9%	4.1%	-0.28%
Real Estate	-13.0%	1.6%	-0.21%
Wholesale	-6.4%	3.2%	-0.20%
Education	-5.8%	3.3%	-0.19%
Info	-16.2%	1.1%	-0.18%
State Gov	-3.2%	4.1%	-0.13%
Local Gov	-1.3%	9.5%	-0.13%
Construction	-1.8%	6.7%	-0.12%
Mgmt of Companies	-9.4%	1.0%	-0.10%
Finance	1.2%	3.8%	0.05%
Federal Gov	1.0%	5.8%	0.06%

#### Change in Employment Since February by Industry - State of Maryland

Source: US Bureau of Labor Statistics; MD Bureau of Revenue Estimates

In these conditions, the State's GF revenue growth only slowed to 2.4% from FY 2019. Revenue came in \$102.2 million (-0.5%) below the most recent official estimate (the March estimate adjusted for acts of the legislature). For that estimate, the Board of Revenue Estimates (the Board) adopted a forecast that explicitly did *not* consider the impact of the novel coronavirus, given a lack of information and certainty. That this estimate proved to be so accurate while not considering the pandemic is remarkable. Later guidance produced in May by the Bureau, in consultation with the Revenue Monitoring Committee, attempted to incorporate expectations of the pandemic and proved to be too conservative. The upper bound of the range provided in FY 2020 was \$924.8 million below the official estimate.

There are several possible factors that contributed to earned income and consumption, and therefore tax revenue, holding up well despite conditions. The economic policy response from the federal government has been large, quick, and consistent with macroeconomic consensus. In a crisis, people increase their stocks of many goods, especially money. The Federal Reserve has taken considerable actions to address the negative demand shock by supporting the circulation of cash and spending. The Federal Reserve also increased direct lending to banks and businesses in order to forestall a financial crisis.

Fiscal stimulus programs included: expanded UI benefits, which are taxable through income tax withholding; direct payments to individuals; and business lending including forgivable loans. These policies contributed to increase total Personal Income (PI), a key measure of individual income, in Maryland by an estimated 8.8% year-over-year in 2020 Q2. The increase in PI was driven by an 83.0% increase in transfers, or government programs that distribute income to or spend on behalf of individuals, to \$102.7 billion in 2020 Q2.

Other explanations are more mundane and relate to the timing of the FY and revenue realizations. Final income tax payments of individuals and businesses due at the end of FY 2020 were based on income earned in CY 2019, which was unaffected by the pandemic. Because the State's FY ends in June, only the last quarter of FY 2020 was significantly impacted by the pandemic. It appears most of that impact was deferred payments rather than forgone revenue.

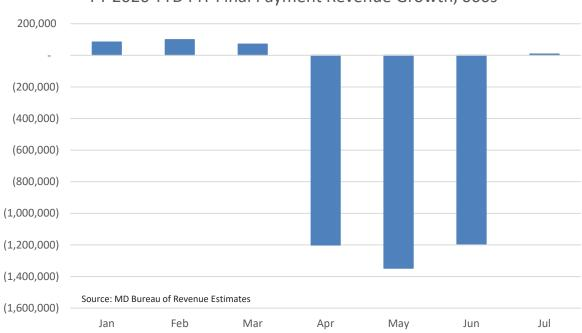
The economic outlook remains highly uncertain; it depends ultimately on the course of the pandemic. Assuming a vaccine, the pace of recovery will depend on economic policy choices – particularly those of the Federal Reserve. In general, the worse the pandemic gets, the worse the economic situation will be and the longer the recovery. As consumers and investors, people typically react conservatively to perceptions of increased risk, even if they cannot accurately judge the underlying probabilities.

## Personal Income Tax (PIT)

\$10.699 billion was collected through the PIT in FY 2020, 1.1% above the estimate. This corresponds to 4.2% growth from the prior FY. Income tax withholding growth remained strong, finishing at 5.8% above FY 2019. Given current labor market conditions, the strength of withholding is remarkable. Year-to-date growth did slow in FY 2020 Q4, from 7.1% in March, but the extent which revenue continued to grow was unexpected in May. The explanation and outlook for withholding growth remain uncertain at this point. Some possible explanations for continued growth include emergency Unemployment Insurance (UI) program changes that expanded coverage and average payments, and those benefits are taxable through withholding. The federal government has expanded business lending through both fiscal and monetary policy. A goal of the lending, some in the form of forgivable loans, was to help businesses maintain payroll.

In the end, final payments maintained their FY 2019 levels, which is higher than expected. Final payments saw significant deferred remittance as the filing date was delayed from April to July, as displayed in the chart below. Aside from deferred payments, FY 20 final

payments were unaffected by the COVID-19 pandemic because Tax Year (TY) 2019 was unaffected. Refunds finished close to expectations. There was some deferral of filing even for those owed a refund, but not nearly as significant as with taxpayers who owed a final payment. The performance of final payments and refunds suggests that shifts caused by the TCJA in FY 2019 have generally continued in line with expectations in FY 2020, particularly the increased portion of taxpayers receiving the state standard deduction.



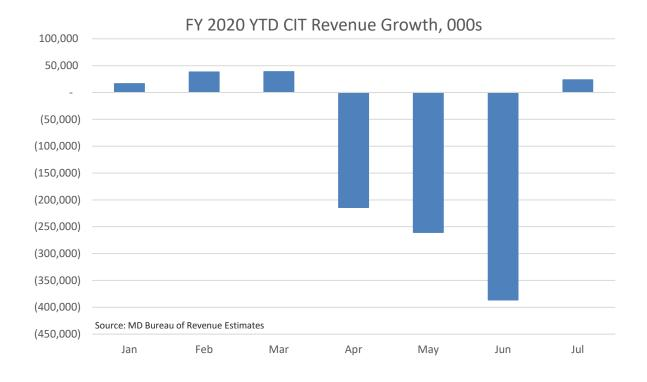
FY 2020 YTD PIT Final Payment Revenue Growth, 000s

The revenue volatility cap, established by Chapters 4 & 550 of the 2017 Legislative Session and amended by the 2018 Budget Reconciliation and Financing Act, came into effect in FY 2020. According to the statute, if the GF closes with a deficit in revenue for the FY compared to the estimate, the amount of non-withholding income tax revenue that exceeded the capped estimate shall first be applied to close the gap in revenues for the FY. In FY 2020, nonwithholding income tax revenues exceeds the capped estimate by \$141,026,302, and the deficit in GF revenue is \$243,252,950. The excess amount is insufficient to close the entire gap in revenues; therefore, no excess non-withholding income tax revenue is distributed to either the Revenue Stabilization Account (Rainy Day Fund) or the Fiscal Responsibility Fund for FY 2020. The net effect of this is zero, as none of the excess non-withholding income tax revenue was distributed from the GF.

What the revenue volatility cap did do is reduce the estimated amount of GF nonwithholding income tax revenue, and therefore the full GF revenue estimate. As far as estimated and budgeted revenue is concerned, the capped estimate was effectively held aside to either cover a shortfall from the estimated amount or be distributed to the relevant funds. As intended, the revenue volatility cap did successfully reduce the variance of the estimate from final revenues.

#### Corporate Income Tax (CIT)

\$1.052 billion in GF revenue was collected through the CIT in FY 2020, 4.0% higher than the estimate. This corresponds to 1.8% growth from the prior. Following significant growth of 25.9% in FY 2019, due primarily to tax shifting incentives of the TCJA, growth was expected to slow considerably. Even so, CIT revenue came in above the estimate. The over-attainment is due to growth in final payments – based on TY19 profits – of 8.0%. This rate of growth suggests that the Bureau's estimated impact of the TCJA on CIT revenue is conservative, controlling for other factors. Estimated payments, a category of income tax payments for income that is not withheld, largely kept pace with FY 2019 until FY 2020 Q4. Overall, estimated payments declined 21.8% from FY 2019 levels. Taxpayers deferred payment of both final and estimated payments. The chart below shows the cumulative YTD difference in revenue collections (total revenue collected at a certain point in time) from FY 2019 to FY 2020.

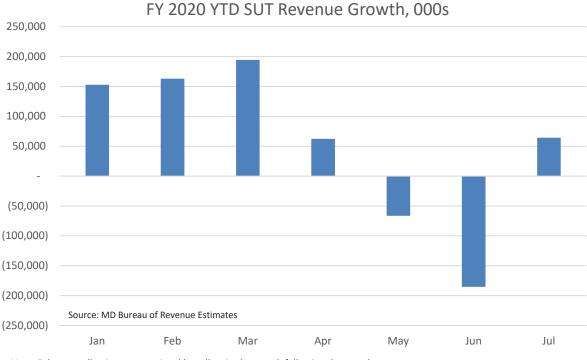


# Sales and Use Tax (SUT)

\$4.635 billion was collected by the SUT in FY 2020, 6.4% below the estimate. This corresponds to a decline in revenue of 3.7% from FY 2019. The SUT is a tax on certain types of consumption. In reaction to the COVID-19 pandemic and efforts to contain it, consumers delayed, forwent, and shifted their consumption spending. It is difficult at this early stage to estimate how much consumption was and is merely being delayed versus forgone. Retailers responsible for collecting and remitting the SUT did take advantage of the opportunity to defer payment, as displayed in the chart at the end of this section. Spending was also pulled forward into late February and March as consumers reacted to changing expectations of the pandemic in the US. Consumers shifted spending towards necessities such as unprepared food and away from recreational or leisure activities. The SUT has exemptions for goods considered to be necessities with the intended purpose of reducing the regressive nature of flat consumption taxes.

Furthermore, consumers shifted spending towards online retailers, many of whom are considered remote sellers for tax purposes, with important impacts on fund distributions. Following the Supreme Court's decision in *South Dakota v Wayfair, Inc.*, the Comptroller issued regulations to collect sales tax from remote sellers who hadn't met the prior definition of having economic nexus with the State. Acts of the Legislature oblige certain third-party sellers, or marketplace facilitators, to collect and remit tax on behalf of the remote sellers who use their marketplace. Revenue from remote sellers was \$80.0 million in FY 2019. In FY 2020, such revenue totaled \$331.4 million, with \$100.0 million going to the GF and the remainder going to the Blueprint Fund. Because remote seller revenue is expected to indefinitely exceed \$100.0 million annually, growth in remote seller SUT revenue will not contribute to GF SUT revenue *growth* going forward.

This Section Intentionally Left Blank Continued on Next Page

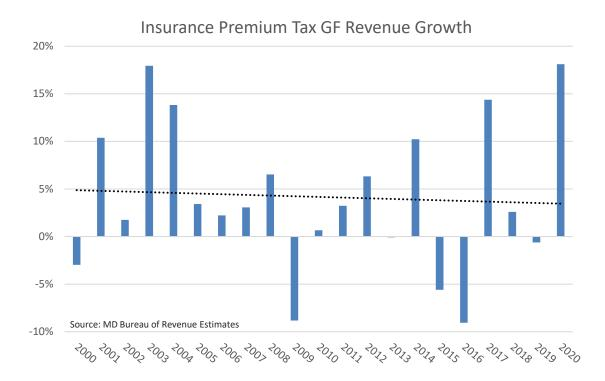


Note: Sales tax collections are remitted by sellers in the month following the month of the sale. For example, February revenue is from sales occuring in January.

# Insurance Premium Tax (IPT)

\$395.9 million was collected by the IPT in FY 2020, 12.6% above the estimate. This corresponds to growth of 18.1% since FY 2019. The IPT is a 2.0% rate on taxable insurance premiums, administered by the Maryland Insurance Administration (MIA). As such, the Bureau has limited IPT filer data. Recent efforts between MIA and the Bureau have increased data-sharing, but it is too early to discern useful trends.

GF IPT revenue has displayed significant volatility over time, as shown on the table below. In FY 2020, IPT accounted for the third largest variance from estimate in both dollar and percentage terms. According to data provided by MIA, the GF portion of the IPT is paid by around 900-1,000 distinct taxpayers, and non-GF portions are paid by around 15 distinct taxpayers. The chart below displays the FY annual growth rates of IPT revenue since FY 2000. The standard deviation of these growth rates is around 7.6 percentage points. As a result, significant variances from estimate are expected to continue.



## Actual and Estimated General Fund Revenue Fiscal Year 2020

Fiscal Year 2020			Fiscal Year 2019			
		Difference from Estimate			Growth FY 19 - FY 20	
Actual	Estimated <sup>1</sup>	\$	%	Actual	\$	%
10,698,874,684 1,051,808,219	10,587,326,518 1,011,262,547	111,548,167 40,545,672	1.1% 4.0%	10,272,351,915 1,033,109,278	426,522,769 18,698,941	4.2% 1.8%
11,750,682,903	11,598,589,064	152,093,839	1.3%	11,305,461,193	445,221,710	3.9%
4,634,873,635	4,951,863,180	(316,989,545)	-6.4%	4,812,089,855	(177,216,221)	-3.7%
548,511,872	530,950,114	17,561,758	3.3%	552,375,064	(3,863,193)	-0.7%
211,258,765 395,851,096	246,174,118 351,648,666	(34,915,353) 44,202,430	-14.2% 12.6%	245,064,807 335,168,061	(33,806,042) 60,683,035	-13.8% 18.1%
197,174,594	196,946,663	227,931	0.1%	180,439,693	16,734,901	9.3%
362,911,842 30,208,980	348,559,925 32,878,348	14,351,916 (2,669,368)	4.1% -8.1%	356,696,875 32,534,251	6,214,966 (2,325,271)	1.7% -7.1%
47,675,980 29,296,097	58,537,470 31,753,652	(10,861,490) (2,457,555)	-18.6% -7.7%	59,858,584 30,204,423	(12,182,605) (908,326)	-20.4% -3.0%
60,565,828 46,797,602 318,296,284	57,402,016 50,000,000 323,246,907	3,163,812 (3,202,398) (4,950,623)	5.5% -6.4% -1.5%	64,296,997 50,239,933 374,609,065	(3,731,170) (3,442,331) (56,312,781)	-5.8% -6.9% -15.0%
1,700,037,067	1,697,147,765	2,889,301	0.2%	1,729,112,689	(29,075,622)	-1.7%
18,634,105,476	18,778,550,124	(144,444,648)	-0.8%	18,399,038,802	235,066,674	1.3%
#NA <sup>4</sup>	- (42,218,000)	-	#N/A	(200,000,000)	200,000,000	-100.0% #N/A
18,634,105,476	18,736,332,124	(102,226,648)	-0.5%	18,199,038,802	435,066,674	2.4%
	10,698,874,684 1,051,808,219 11,750,682,903 4,634,873,635 548,511,872 211,258,765 395,851,096 197,174,594 362,911,842 30,208,980 47,675,980 29,296,097 60,565,828 46,797,602 318,296,284 1,700,037,067 18,634,105,476	Actual         Estimated 1           10,698,874,684         10,587,326,518           1,051,808,219         1,011,262,547           11,750,682,903         11,598,589,064           4,634,873,635         4,951,863,180           548,511,872         530,950,114           211,258,765         246,174,118           395,851,096         351,648,666           197,174,594         196,946,663           362,911,842         348,559,925           30,208,980         32,878,348           47,675,980         58,537,470           29,296,097         31,753,652           60,565,828         57,402,016           46,797,602         50,000,000           318,296,284         323,246,907           1,700,037,067         1,697,147,765           18,634,105,476         18,778,550,124	Actual         Estimated 1         Difference from Estimated 1           10,698,874,684         10,587,326,518         111,548,167           1,051,808,219         1,011,262,547         40,545,672           11,750,682,903         11,598,589,064         152,093,839           4,634,873,635         4,951,863,180         (316,989,545)           548,511,872         530,950,114         17,561,758           211,258,765         246,174,118         (34,915,353)           395,851,096         351,648,666         44,202,430           197,174,594         196,946,663         227,931           362,911,842         348,559,925         14,351,916           30,208,980         32,878,348         (2,669,368)           47,675,980         58,537,470         (10,861,490)           29,296,097         31,753,652         (2,457,555)           60,565,828         57,402,016         3,163,812           46,797,602         50,000,000         (3,202,398)           318,296,284         323,246,907         (4,950,623)           1,700,037,067         1,697,147,765         2,889,301           18,634,105,476         18,778,550,124         (144,444,648)	Actual         Estimated 1         Difference from Estimate           10,698,874,684         10,587,326,518         111,548,167         1.1%           1,051,808,219         1,011,262,547         40,545,672         4.0%           11,750,682,903         11,598,589,064         152,093,839         1.3%           4,634,873,635         4,951,863,180         (316,989,545)         -6.4%           548,511,872         530,950,114         17,561,758         3.3%           211,258,765         246,174,118         (34,915,353)         -14.2%           395,851,096         351,648,666         44,202,430         12.6%           197,174,594         196,946,663         227,931         0.1%           362,911,842         348,559,925         14,351,916         4.1%           30,208,980         32,878,348         (2,669,368)         -8.1%           47,675,980         58,537,470         (10,861,490)         -18.6%           29,296,097         31,753,652         (2,457,555)         -7.7%           60,565,828         57,402,016         3,163,812         5.5%           46,797,602         50,000,000         (3,202,398)         -6.4%           318,296,284         323,246,907         (4,950,623)         -1.5% </td <td>Actual         Estimated 1         Difference from Estimate         Actual           10,698,874,684         10,587,326,518         111,548,167         1.1%         10,272,351,915           1,051,808,219         1,011,262,547         40,545,672         4.0%         1,033,109,278           11,750,682,903         11,598,589,064         152,093,839         1.3%         11,305,461,193           4,634,873,635         4,951,863,180         (316,989,545)         -6.4%         4,812,089,855           548,511,872         530,950,114         17,561,758         3.3%         552,375,064           211,258,765         246,174,118         (34,915,353)         -14.2%         245,064,807           395,851,096         351,648,666         44,202,430         12.6%         335,168,061           197,174,594         196,946,663         227,931         0.1%         180,439,693           362,911,842         348,559,925         14,351,916         4.1%         356,696,875           30,208,980         32,878,348         (2,669,368)         -8.1%         32,534,251           47,675,980         58,537,470         (10,861,490)         -18.6%         59,858,584           29,296,097         31,753,652         (2,457,555)         -7.7%         30,204,423     <td>Actual         Estimated 1         S         Actual         Growth FY 19-           Actual         Estimated 1         \$         %         Actual         \$           10.698.874,684         10.587,326,518         111,548,167         1.1%         10,272,351,915         426,522,769           1,051,808,219         1,011,262,547         40,545,672         4.0%         1,033,109,278         18,698,941           111,750,682,903         11,598,589,064         152,093,839         1.3%         11,305,461,193         445,221,710           4,634,873,635         4,951,863,180         (316,989,545)         -6.4%         4,812,089,855         (177,216,221)           548,511,872         530,950,114         17,561,758         3.3%         552,375,064         (33,806,042)           395,851,096         351,648,666         44,202,430         12.6%         335,168,061         60,683,035           197,174,594         196,946,663         227,931         0.1%         180,439,693         16,734,901           362,911,842         348,559,925         14,351,916         4.1%         32,634,251         (2,325,271)           47,675,980         58,537,470         (10,861,490)         -18.6%         59,858,584         (12,182,605)           29,296,097</td></td>	Actual         Estimated 1         Difference from Estimate         Actual           10,698,874,684         10,587,326,518         111,548,167         1.1%         10,272,351,915           1,051,808,219         1,011,262,547         40,545,672         4.0%         1,033,109,278           11,750,682,903         11,598,589,064         152,093,839         1.3%         11,305,461,193           4,634,873,635         4,951,863,180         (316,989,545)         -6.4%         4,812,089,855           548,511,872         530,950,114         17,561,758         3.3%         552,375,064           211,258,765         246,174,118         (34,915,353)         -14.2%         245,064,807           395,851,096         351,648,666         44,202,430         12.6%         335,168,061           197,174,594         196,946,663         227,931         0.1%         180,439,693           362,911,842         348,559,925         14,351,916         4.1%         356,696,875           30,208,980         32,878,348         (2,669,368)         -8.1%         32,534,251           47,675,980         58,537,470         (10,861,490)         -18.6%         59,858,584           29,296,097         31,753,652         (2,457,555)         -7.7%         30,204,423 <td>Actual         Estimated 1         S         Actual         Growth FY 19-           Actual         Estimated 1         \$         %         Actual         \$           10.698.874,684         10.587,326,518         111,548,167         1.1%         10,272,351,915         426,522,769           1,051,808,219         1,011,262,547         40,545,672         4.0%         1,033,109,278         18,698,941           111,750,682,903         11,598,589,064         152,093,839         1.3%         11,305,461,193         445,221,710           4,634,873,635         4,951,863,180         (316,989,545)         -6.4%         4,812,089,855         (177,216,221)           548,511,872         530,950,114         17,561,758         3.3%         552,375,064         (33,806,042)           395,851,096         351,648,666         44,202,430         12.6%         335,168,061         60,683,035           197,174,594         196,946,663         227,931         0.1%         180,439,693         16,734,901           362,911,842         348,559,925         14,351,916         4.1%         32,634,251         (2,325,271)           47,675,980         58,537,470         (10,861,490)         -18.6%         59,858,584         (12,182,605)           29,296,097</td>	Actual         Estimated 1         S         Actual         Growth FY 19-           Actual         Estimated 1         \$         %         Actual         \$           10.698.874,684         10.587,326,518         111,548,167         1.1%         10,272,351,915         426,522,769           1,051,808,219         1,011,262,547         40,545,672         4.0%         1,033,109,278         18,698,941           111,750,682,903         11,598,589,064         152,093,839         1.3%         11,305,461,193         445,221,710           4,634,873,635         4,951,863,180         (316,989,545)         -6.4%         4,812,089,855         (177,216,221)           548,511,872         530,950,114         17,561,758         3.3%         552,375,064         (33,806,042)           395,851,096         351,648,666         44,202,430         12.6%         335,168,061         60,683,035           197,174,594         196,946,663         227,931         0.1%         180,439,693         16,734,901           362,911,842         348,559,925         14,351,916         4.1%         32,634,251         (2,325,271)           47,675,980         58,537,470         (10,861,490)         -18.6%         59,858,584         (12,182,605)           29,296,097

<sup>1</sup> The 2020 Legislative Session resulted in an additional \$15.151 million in estimated revenues beyond the March 2020 official estimate; this table has been adjusted accordingly

<sup>2</sup> The 2018 BRFA diverted \$200M from individual income tax revenues to the Commission on Innovation and Excellence in Education Fund

<sup>3</sup> Established by Chapters 4 & 550 of the 2017 Legislative Session and amended by the 2018 BRFA, see detail on next page

<sup>4</sup> There is no "actual" result for the revenue volatility item. Rather, revenue volatility on this table simply limits the overall general fund estimate. For example, had we not had the volatility cap in place,

general fund revenues would have been down \$144.4 million.

Bureau of Revenue Estimates, September 9, 2020

_	Fiscal Year 2020			
	Actual	Estimated	Difference from Estimate	
Non-Withholding Income Tax	4,815,834,485	4,657,622,691	158,211,794	
State Share, % State Share, \$\$ Volatility Cap	62.4% 3,003,316,457	62.4% 2,904,508,155 -42,218,000	98,808,302	
Net State Share of Non- Withholding Income Tax	3,003,316,457	2,862,290,155	141,026,302	
Other GF Revenues	15,695,789,019	15,939,041,968	-243,252,950	
Excess of Non- Withholding Income Tax Over Capped Estimate			141,026,302	
Gap in Revenues		_	-243,252,950	
Final General Fund Variance		_	-102,226,648	

# **Revenue Volatility Cap Implementation**

Established by Chapters 4 & 550 of the 2017 Legislative Session and amended by the 2018 BRFA, the revenue volatility cap came into effect in fiscal year 2020. According to the statute, if the general fund closes with a deficit in revenue for the fiscal year compared to the March estimate, the amount of non-withholding income tax revenue that exceeded the capped estimate shall first be applied to close the gap in revenues for the fiscal year.

In fiscal year 2020, non-withholding income tax revenues exceeds the capped estimate by \$141,026,302, and the deficit in general fund revenue is \$243,252,950. The excess amount is insufficient to close the entire gap in revenues; therefore no excess non-withholding revenue is distributed to either the Revenue Stabilization Account (Rainy Day Fund) or the Fiscal Responsibility Fund for fiscal year 2020.